



Ontario Centres of Excellence

Funding by Institutions

REPORT | September 2017



Ontario Centres of Excellence (OCE) drives the commercialization of cutting-edge research across key market sectors to build the economy of tomorrow, develops the next generation of entrepreneurs and secures Ontario's global competitiveness. OCE deploys close to 40 business development experts in 11 offices across the province.

OCE accelerates innovation by:

- Supporting collaborative R&D between industry and academia
- Investing in early-stage commercialization of emerging technologies
- Fostering youth entrepreneurship
- Leading and developing networks around high-potential, business-led opportunities

TABLE OF CONTENTS

Funding by Institutions - Report

- Overview Funding: 2013-20172
 - Top Ten OCE Funded Universities.....5
 - Top Ten OCE Funded Colleges6
 - Top Ten OCE Funded Hospitals/ Research Institutions7
- OCE Commitments by Year
 - 2017-18 Sept YTD8
 - 2016-1711
 - 2015-16.....14
 - 2014-15.....17
 - 2013-14.....20

As at September 2017



OCE Commitment by Year 2013 - 2017

INSTITUTION	2013-14	2014-15	2015-16	2016-17	2017-18 Sept YTD	TOTAL
University of Toronto	\$2,845,582	\$7,592,393	\$2,971,926	\$6,165,423	\$4,521,950	\$24,097,274
University of Waterloo	\$2,897,869	\$5,945,720	\$3,788,452	\$5,598,342	\$2,115,987	\$20,346,370
Ryerson University	\$1,684,961	\$4,013,509	\$2,606,756	\$4,138,108	\$690,280	\$13,133,614
McMaster University	\$1,423,440	\$1,908,885	\$1,356,946	\$2,813,633	\$2,077,344	\$9,580,248
University of Western Ontario	\$1,250,212	\$2,709,597	\$797,485	\$2,452,202	\$616,800	\$7,826,296
Carleton University	\$692,338	\$2,614,999	\$670,000	\$2,132,650	\$292,500	\$6,402,487
Queen's University	\$775,898	\$1,693,406	\$595,551	\$2,290,886	\$207,500	\$5,563,241
University of Guelph	\$616,275	\$744,961	\$1,007,272	\$1,601,695	\$911,212	\$4,881,415
University of Windsor	\$407,047	\$1,695,879	\$420,000	\$1,954,950	\$140,000	\$4,617,876
University of Ottawa	\$1,086,742	\$524,204	\$502,432	\$792,185	\$336,083	\$3,241,646
Centennial College	\$89,994	\$1,187,775	\$114,945	\$583,485	\$1,119,937	\$3,096,136
Conestoga College Institute of Technology	\$180,000	\$748,162	\$200,000	\$220,000	\$1,309,500	\$2,657,662
Ontario College of Art & Design University	\$199,999	\$1,105,000	\$235,502	\$722,245	\$158,120	\$2,420,866
York University	\$406,295	\$535,317	\$263,000	\$1,145,000	\$70,000	\$2,419,612
University Health Network	\$175,000	\$154,733	\$756,087	\$1,214,624		\$2,300,444
Sheridan College Institute of Technology and Advanced Learning	\$115,000	\$130,000	\$190,000	\$560,000	\$1,220,000	\$2,215,000
Lambton College of Applied Arts and Technology	\$122,469	\$369,990	\$247,500	\$479,999	\$980,000	\$2,199,958
George Brown College of Applied Arts and Technology	\$202,569	\$315,002	\$262,347	\$342,497	\$944,966	\$2,067,381
Algonquin College of Applied Arts and Technology	\$139,975	\$304,951	\$209,805	\$179,147	\$1,149,990	\$1,983,868



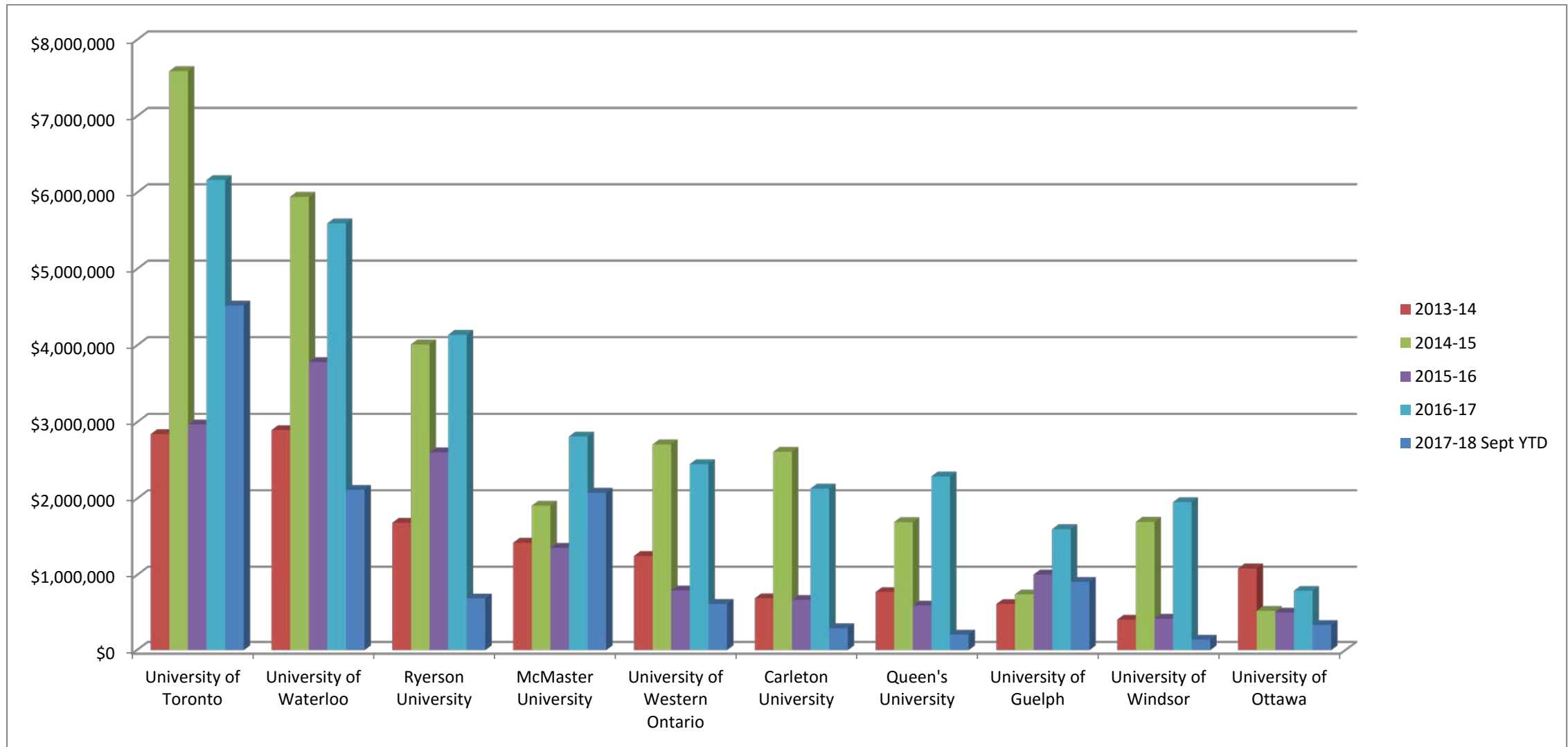
INSTITUTION	2013-14	2014-15	2015-16	2016-17	2017-18 Sept YTD	TOTAL
Niagara College of Applied Arts and Technology	\$90,000	\$438,046	\$299,433	\$159,500	\$889,890	\$1,876,869
Seneca College of Applied Arts and Technology	\$407,508	\$349,768	\$124,700	\$563,164	\$417,340	\$1,862,480
University of Ontario Institute of Technology	\$135,000	\$800,000	\$225,000	\$605,000		\$1,765,000
Cambrian College of Applied Arts and Technology	\$114,030	\$85,000	\$301,666	\$110,001	\$1,130,128	\$1,740,825
Brock University	\$274,901	\$265,596	\$294,725	\$633,453	\$230,000	\$1,698,675
Sunnybrook Hospital/Research Institute	\$119,958	\$849,323	\$90,000	\$519,500		\$1,578,781
Georgian College of Applied Arts and Technology	\$85,000	\$295,000	\$95,000	\$365,000	\$587,500	\$1,427,500
Loyalist College of Applied Arts and Technology	\$77,555	\$306,243	\$113,000	\$70,000	\$660,000	\$1,226,798
La Cité collégial	\$91,641	\$170,000	\$80,000	\$109,937	\$699,925	\$1,151,503
Humber College	\$89,989	\$307,142	\$122,792	\$470,514	\$140,000	\$1,130,437
St. Clair College of Applied Arts and Technology	\$90,000	\$327,200	\$110,000	\$70,000	\$330,000	\$927,200
Durham College	\$134,750	\$219,848	\$70,000	\$145,000	\$350,000	\$919,598
Northern College of Applied Arts and Technology	\$70,000	\$298,600	\$170,000	\$270,000	\$100,000	\$908,600
Mohawk College of Applied Arts and Technology	\$70,000	\$419,753	\$70,000	\$127,499	\$210,000	\$897,252
St. Lawrence College of Applied Arts and Technology	\$220,000	\$110,000	\$147,450	\$160,000	\$250,000	\$887,450
Hospital for Sick Children	\$150,000	\$350,000	\$309,874	\$70,000		\$879,874
Canadore College	\$90,000	\$310,000	\$135,000	\$244,999	\$80,000	\$859,999
Wilfrid Laurier University	\$70,000	\$275,000	\$136,894	\$332,500	\$20,000	\$834,394
Lakehead University	\$45,000	\$240,000		\$513,888	\$20,000	\$818,888
Fleming College	\$70,000	\$90,000	\$70,000	\$70,000	\$500,000	\$800,000
Fanshawe College of Applied Arts and Technology	\$117,500	\$324,118	\$160,000	\$137,933	\$20,000	\$759,551



INSTITUTION	2013-14	2014-15	2015-16	2016-17	2017-18 Sept YTD	TOTAL
St. Michael's Hospital	\$425,000	\$20,000	\$90,000	\$192,300	\$20,000	\$747,300
Nipissing University	\$20,000	\$19,466		\$618,935		\$658,401
Laurentian University	\$200,000	\$210,000		\$211,800		\$621,800
Trent University	\$103,357	\$10,000	\$140,600	\$15,580	\$250,000	\$519,537
North York General Hospital				\$500,000		\$500,000
Mount Sinai Hospital	\$180,000		\$125,000	\$177,132		\$482,132
Sault College of Applied Arts and Technology	\$89,891	\$70,000	\$70,000	\$150,252		\$380,143
Confederation College	\$70,000	\$90,000	\$95,000	\$100,000		\$355,000
Collège Boréal	\$82,500	\$97,384	\$70,000	\$70,000		\$319,884
Ottawa Hospital Research Institute		\$225,585	\$39,998	\$20,000		\$285,583
Lawson Health Research Institute	\$198,758					\$198,758
Algoma University		\$129,200				\$129,200
Centre for Addication and Mental Health	\$75,000					\$75,000
Baycrest	\$74,800					\$74,800
Royal Military College			\$20,000	\$40,000		\$60,000
Thunder Bay Regional Research Institute (TBRRI)				\$59,909		\$59,909
Women's College Hospital					\$20,000	\$20,000
TOTAL	\$19,443,803	\$41,996,755	\$20,972,138	\$43,290,867	\$25,786,950	151,490,513

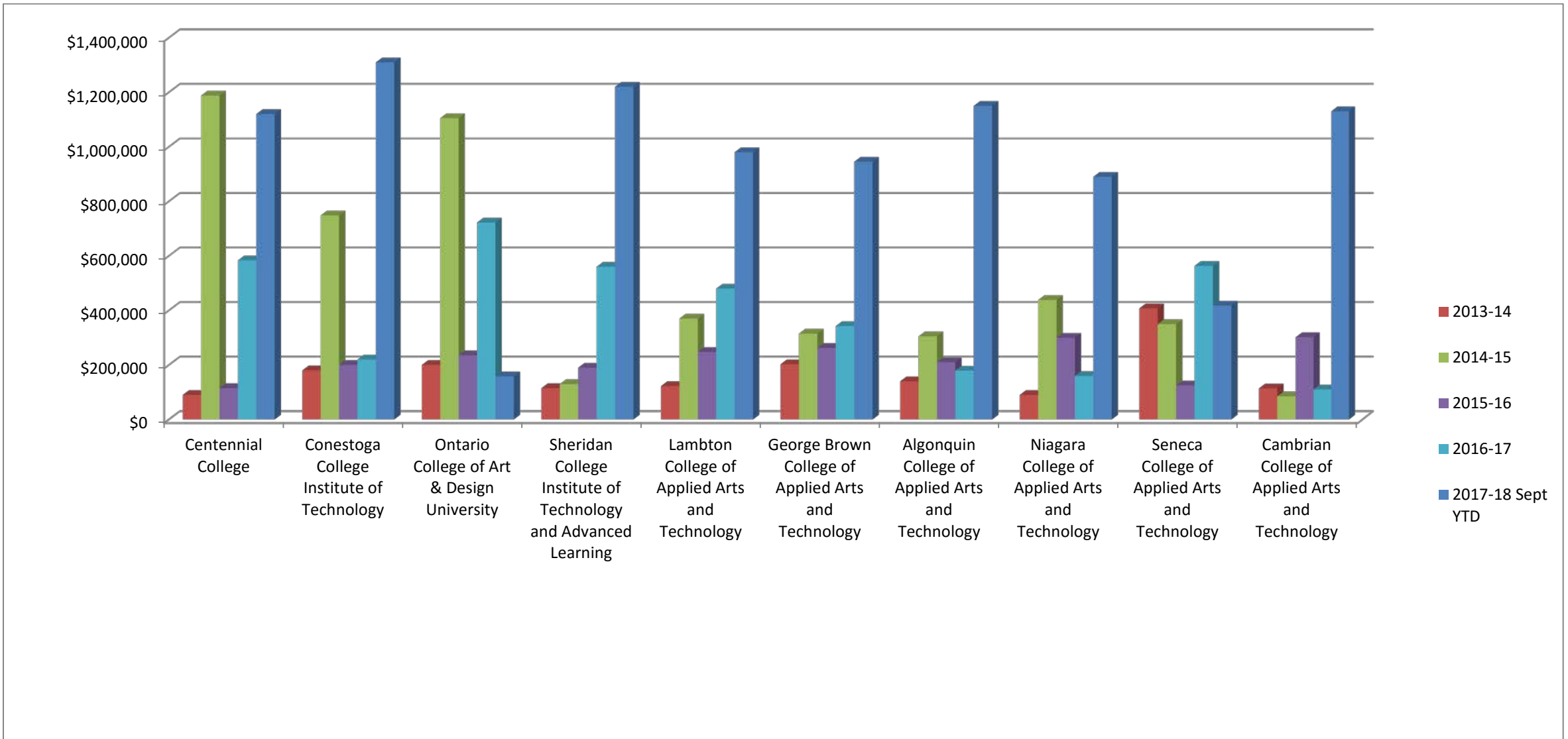


Top Ten OCE Funded Universities



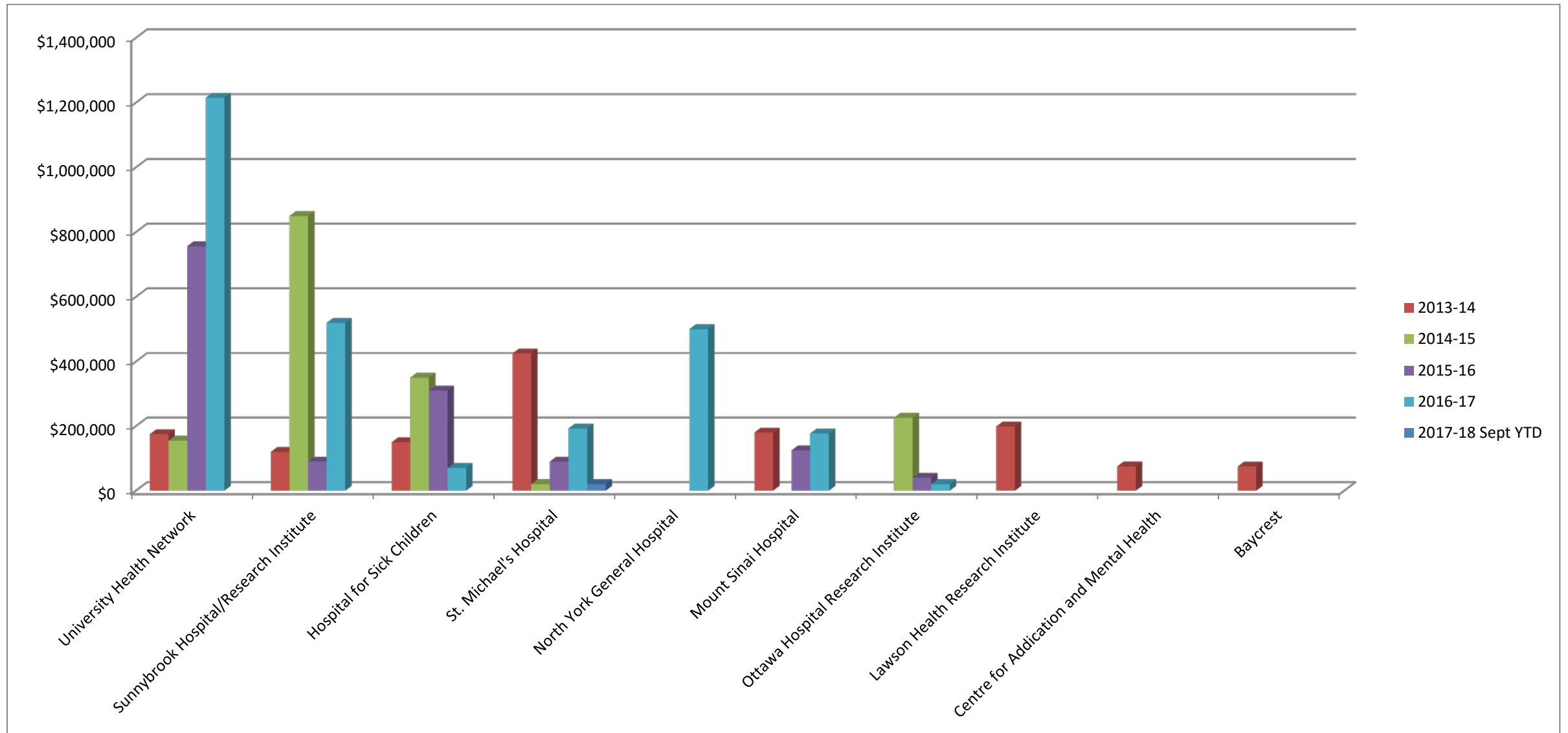


Top Ten OCE Funded Colleges





Top Ten OCE Funded Hospitals/Research Institutions





OCE Funding by Institutions Report

Sept 2017

2017-18 Sept YTD OCE Commitments

INSTITUTION	COMMITMENT	ADDITIONAL FUNDS LEVERAGED	TOTAL PROJECT COMMITMENT
Algonquin College of Applied Arts and Technology	1,149,990	1,180,000	2,329,990
Brock University	230,000	478,795	708,795
Cambrian College of Applied Arts and Technology	1,130,128	1,220,980	2,351,107
Canadore College	80,000	80,540	160,540
Carleton University	292,500	1,013,959	1,306,459
Centennial College	1,119,937	4,113,421	5,233,358
Conestoga College Institute of Technology	1,309,500	1,406,846	2,716,346
Durham College	350,000	350,600	700,600
Fanshawe College of Applied Arts and Technology	20,000	21,405	41,405
George Brown College of Applied Arts and Technology	944,966	945,848	1,890,814
Georgian College of Applied Arts and Technology	587,500	580,000	1,167,500
Humber College	140,000	188,804	328,804
La Cité collégial	699,925	743,500	1,443,425
Lakehead University	20,000	45,000	65,000
Lambton College of Applied Arts and Technology	980,000	1,192,500	2,172,500
Loyalist College of Applied Arts and Technology	660,000	884,990	1,544,990
McMaster University	2,077,344	3,147,725	5,225,069



INSTITUTION	COMMITMENT	ADDITIONAL FUNDS LEVERAGED	TOTAL PROJECT COMMITMENT
Mohawk College of Applied Arts and Technology	210,000	210,885	420,885
Niagara College of Applied Arts and Technology	889,890	1,264,890	2,154,779
Northern College of Applied Arts and Technology	100,000	135,440	235,440
Ontario College of Art & Design University	158,120	158,121	316,241
Queen's University	207,500	525,400	732,900
Ryerson University	690,280	1,208,570	1,898,850
Seneca College of Applied Arts and Technology	417,340	628,577	1,045,917
Sheridan College Institute of Technology and Advanced Learning	1,220,000	1,322,000	2,542,000
Sir Sandford Fleming College	500,000	500,000	1,000,000
St. Clair College of Applied Arts and Technology	330,000	330,000	660,000
St. Lawrence College of Applied Arts and Technology	250,000	250,000	500,000
St. Michael's Hospital	20,000	45,800	65,800
Trent University	250,000	650,000	900,000
University of Guelph	911,212	14,187,077	15,098,289
University of Ottawa	336,083	923,167	1,259,250
University of Toronto	4,521,950	17,475,288	21,997,238
University of Waterloo	2,115,987	4,979,810	7,095,797
University of Western Ontario	616,800	851,078	1,467,878
University of Windsor	140,000	158,000	298,000



INSTITUTION	COMMITMENT	ADDITIONAL FUNDS LEVERAGED	TOTAL PROJECT COMMITMENT
Wilfrid Laurier University	20,000	25,000	45,000
Women's College Hospital	20,000	30,000	50,000
York University	70,000	135,000	205,000
GRAND TOTAL	25,786,950	63,589,015	89,375,966



2016-17 OCE Commitments

INSTITUTION	COMMITMENT (\$)	ADDITIONAL FUNDS LEVERAGED (\$)	TOTAL PROJECT COMMITMENT (\$)
University of Waterloo	5,598,342	18,344,758	23,943,100
University of Toronto	6,050,422	12,762,100	19,001,723
Ryerson University	4,138,108	8,590,723	12,728,831
McMaster University	2,813,633	8,526,105	11,339,738
Carleton University	2,132,650	5,695,735	7,828,385
Queen's University	2,290,886	5,360,879	7,651,765
University of Guelph	1,601,695	5,743,901	7,345,596
University of Windsor	1,954,950	3,790,115	5,745,065
University of Western Ontario	2,452,202	2,552,503	5,004,705
York University	1,145,000	1,593,408	2,738,408
Centennial College	583,485	2,038,370	2,621,855
George Brown College of Applied Arts and Technology	342,497	2,276,739	2,619,236
University Health Network	1,214,624	1,368,763	2,583,387
Lambton College of Applied Arts and Technology	479,999	1,916,861	2,396,860
University of Ottawa	792,185	1,512,295	2,304,480
Seneca College of Applied Arts and Technology	563,164	1,623,129	2,186,293
Sheridan College Institute of Technology and Advanced Learning	560,000	1,425,492	1,985,492
Humber College	470,514	1,498,080	1,968,594



INSTITUTION	COMMITMENT (\$)	ADDITIONAL FUNDS LEVERAGED (\$)	TOTAL PROJECT COMMITMENT (\$)
Nipissing University	618,935	1,194,275	1,813,210
University of Ontario Institute of Technology	605,000	1,188,650	1,793,650
Brock University	633,453	1,149,625	1,783,078
Lakehead University	513,888	944,750	1,458,638
North York General Hospital	500,000	849,195	1,349,195
Georgian College of Applied Arts and Technology	365,000	825,596	1,190,596
Sunnybrook Research Institute	519,500	529,500	1,049,000
Ontario College of Art & Design University	722,245	257,724	979,969
Canadore College	244,999	694,680	939,679
Wilfrid Laurier University	332,500	576,075	908,575
Niagara College of Applied Arts and Technology	159,500	693,389	852,889
Northern College of Applied Arts and Technology	270,000	477,278	747,278
Conestoga College Institute of Technology	220,000	392,503	612,503
Laurentian University	211,800	359,820	571,620
Algonquin College of Applied Arts and Technology	179,147	342,430	521,577
St. Lawrence College of Applied Arts and Technology	160,000	349,506	509,506
Mount Sinai Hospital	177,132	239,211	416,343
Sault College of Applied Arts and Technology	150,252	230,808	381,060
St. Michael's Hospital	192,300	185,394	377,694



INSTITUTION	COMMITMENT (\$)	ADDITIONAL FUNDS LEVERAGED (\$)	TOTAL PROJECT COMMITMENT (\$)
La Cité collégial	109,937	252,454	362,391
Cambrian College of Applied Arts and Technology	110,001	243,108	353,109
Mohawk College of Applied Arts and Technology	127,499	213,102	340,601
Durham College	145,000	168,086	313,086
Fanshawe College of Applied Arts and Technology	137,933	149,648	287,581
Confederation College	100,000	183,422	283,422
Hospital for Sick Children	70,000	165,740	235,740
Loyalist College of Applied Arts and Technology	70,000	103,182	173,182
Royal Military College	40,000	125,000	165,000
Thunder Bay Regional Research Institute (TBRI)	59,909	88,315	148,224
Fleming College	70,000	70,969	140,969
St. Clair College of Applied Arts and Technology	70,000	70,255	140,255
Collège Boréal	70,000	70,099	140,099
Ottawa Hospital Research Institute	20,000	20,000	40,000
Trent University	15,580	15,639	31,219
Grand Total	43,175,866	100,039,382	143,404,449



2015-16 OCE Commitments

INSTITUTION	COMMITMENT (\$)	ADDITIONAL FUNDS LEVERAGED (\$)	TOTAL PROJECT COMMITMENT (\$)
University of Waterloo	3,788,452	5,875,589	9,664,041
University of Toronto	2,971,926	4,322,272	7,294,198
Ryerson University	2,606,756	3,956,073	6,562,829
McMaster University	1,356,946	1,944,309	3,301,255
University of Western Ontario	797,485	2,397,323	3,194,808
University of Guelph	1,007,272	1,843,949	2,851,221
Carleton University	670,000	1,852,360	2,522,360
University of Ottawa	502,432	1,424,065	1,926,497
George Brown College of Applied Arts and Technology	262,347	1,545,567	1,807,914
University Health Network	756,087	890,514	1,646,601
Niagara College of Applied Arts and Technology	299,433	1,073,898	1,373,331
Queen's University	595,551	772,294	1,367,845
Lambton College of Applied Arts and Technology	247,500	888,668	1,136,168
University of Windsor	420,000	634,591	1,054,591
Hospital for Sick Children	309,874	718,000	1,027,874
Algonquin College of Applied Arts and Technology	209,805	637,213	847,018
Humber College	122,792	693,394	816,186
York University	263,000	466,990	729,990



INSTITUTION	COMMITMENT (\$)	ADDITIONAL FUNDS LEVERAGED (\$)	TOTAL PROJECT COMMITMENT (\$)
Brock University	294,725	395,148	689,873
Conestoga College Institute of Technology	200,000	367,386	567,386
Canadore College	135,000	429,961	564,961
Cambrian College of Applied Arts and Technology	301,666	262,706	564,372
Sheridan College Institute of Technology and Advanced Learning	190,000	372,625	562,625
Ontario College of Art & Design University	235,502	303,679	539,181
University of Ontario Institute of Technology	225,000	264,760	489,760
Seneca College of Applied Arts and Technology	124,700	352,361	477,061
St. Lawrence College of Applied Arts and Technology	147,450	294,708	442,158
Fanshawe College of Applied Arts and Technology	160,000	185,935	345,935
Northern College of Applied Arts and Technology	170,000	173,608	343,608
Confederation College	95,000	194,558	289,558
Trent University	140,600	147,900	288,500
Centennial College	114,945	166,508	281,453
Loyalist College of Applied Arts and Technology	113,000	162,728	275,728
Wilfrid Laurier University	136,894	137,298	274,192
Mount Sinai Hospital	125,000	132,500	257,500
Mohawk College of Applied Arts and Technology	70,000	177,713	247,713
La Cité collégial	80,000	161,450	241,450



INSTITUTION	COMMITMENT (\$)	ADDITIONAL FUNDS LEVERAGED (\$)	TOTAL PROJECT COMMITMENT (\$)
St. Michael's Hospital	90,000	143,255	233,255
Georgian College of Applied Arts and Technology	95,000	111,557	206,557
Sunnybrook Research Institute	90,000	90,000	180,000
St. Clair College of Applied Arts and Technology	110,000	60,000	170,000
Sault College of Applied Arts and Technology	70,000	94,858	164,858
Durham College	70,000	81,601	151,601
Fleming College	70,000	75,123	145,123
Collège Boréal	70,000	70,024	140,024
Ottawa Hospital Research Institute	39,998	57,000	96,998
Royal Military College	20,000	20,000	40,000
Grand Total	20,972,138	37,424,019	58,396,157



2014-15 OCE Commitments

INSTITUTION	COMMITMENT (\$)	ADDITIONAL FUNDS LEVERAGED (\$)	TOTAL PROJECT COMMITMENT (\$)
University of Waterloo	5,945,720	15,244,857	21,190,577
University of Toronto	7,592,393	13,497,627	21,090,020
Ryerson University	4,013,509	7,512,453	11,525,962
University of Western Ontario	2,709,597	5,356,118	8,065,715
Carleton University	2,614,999	5,400,080	8,015,079
University of Windsor	1,695,879	3,997,627	5,693,506
McMaster University	1,908,885	3,513,983	5,422,868
Queen's University	1,693,406	3,488,272	5,181,678
University of Guelph	744,961	3,685,007	4,429,968
Centennial College	1,187,775	2,727,769	3,915,544
Sunnybrook Hospital/Research Institute	849,323	2,770,566	3,619,889
Ontario College of Art & Design University	1,105,000	1,269,310	2,374,310
Conestoga College Institute of Technology	748,162	1,129,705	1,877,867
University of Ontario Institute of Technology	800,000	1,026,511	1,826,511
Niagara College of Applied Arts and Technology	438,046	1,285,711	1,723,757
George Brown College of Applied Arts and Technology	315,002	1,332,144	1,647,146
York University	535,317	785,936	1,321,253
Seneca College of Applied Arts and Technology	349,768	960,964	1,310,732



INSTITUTION	COMMITMENT (\$)	ADDITIONAL FUNDS LEVERAGED (\$)	TOTAL PROJECT COMMITMENT (\$)
Lambton College of Applied Arts and Technology	369,990	928,714	1,298,704
Humber College	307,142	820,650	1,127,792
University of Ottawa	524,204	603,128	1,127,332
Mohawk College of Applied Arts and Technology	419,753	692,128	1,111,881
St. Clair College of Applied Arts and Technology	327,200	732,953	1,060,153
Canadore College	310,000	690,971	1,000,971
Georgian College of Applied Arts and Technology	295,000	507,852	802,852
Loyalist College of Applied Arts and Technology	306,243	427,095	733,338
Algonquin College of Applied Arts and Technology	304,951	421,587	726,538
Fanshawe College of Applied Arts and Technology	324,118	398,718	722,836
Brock University	265,596	447,828	713,424
Wilfrid Laurier University	275,000	435,249	710,249
Northern College of Applied Arts and Technology	298,600	389,914	688,514
Ottawa Hospital Research Institute	225,585	440,811	666,396
Hospital for Sick Children	350,000	275,610	625,610
Lakehead University	240,000	322,475	562,475
La Cité collégial	170,000	331,790	501,790
Durham College	219,848	259,964	479,812
St. Lawrence College of Applied Arts and Technology	110,000	349,089	459,089



INSTITUTION	COMMITMENT (\$)	ADDITIONAL FUNDS LEVERAGED (\$)	TOTAL PROJECT COMMITMENT (\$)
Laurentian University	210,000	235,500	445,500
Confederation College	90,000	343,086	433,086
University Health Network	154,733	237,711	392,444
Sheridan College Institute of Technology and Advanced Learning	130,000	217,754	347,754
Algoma University	129,200	129,200	258,400
Collège Boréal	97,384	134,566	231,950
Cambrian College of Applied Arts and Technology	85,000	138,097	223,097
Fleming College	90,000	92,310	182,310
Sault College of Applied Arts and Technology	70,000	72,105	142,105
Nipissing University	19,466	29,850	49,316
St. Michael's Hospital	20,000	20,000	40,000
Trent University	10,000	13,146	23,146
Grand Total	41,996,755	86,124,491	128,121,246



2013-14 OCE Commitments


INSTITUTION	COMMITMENT (\$)	ADDITIONAL FUNDS LEVERAGED (\$)	TOTAL PROJECT COMMITMENT (\$)
University of Toronto	2,845,582	10,281,247	13,126,829
University of Waterloo	2,897,869	5,773,809	8,671,678
Ryerson University	1,684,961	3,789,152	5,474,113
University of Western Ontario	1,250,212	2,727,576	3,977,788
McMaster University	1,423,440	2,317,289	3,740,729
Queen's University	775,898	1,530,592	2,306,490
University of Ottawa	1,086,742	1,140,500	2,227,242
St. Michael's Hospital	425,000	1,365,000	1,790,000
Carleton University	692,338	956,549	1,648,887
University of Windsor	407,047	1,059,292	1,466,339
George Brown College of Applied Arts and Technology	202,569	1,200,292	1,402,861
University of Guelph	616,275	725,871	1,342,146
University Health Network	175,000	1,086,988	1,261,988
Brock University	274,901	879,300	1,154,201
York University	406,295	620,493	1,026,788
Seneca College of Applied Arts and Technology	407,508	598,039	1,005,547
St. Lawrence College of Applied Arts and Technology	220,000	399,026	619,026
Niagara College of Applied Arts and Technology	90,000	517,596	607,596



INSTITUTION	COMMITMENT (\$)	ADDITIONAL FUNDS LEVERAGED (\$)	TOTAL PROJECT COMMITMENT (\$)
Humber College	89,989	484,668	574,657
Lambton College of Applied Arts and Technology	122,469	438,555	561,024
Canadore College	90,000	460,110	550,110
University of Ontario Institute of Technology	135,000	385,975	520,975
Laurentian University	200,000	297,501	497,501
Conestoga College Institute of Technology	180,000	268,758	448,758
Ontario College of Art & Design University	199,999	248,000	447,999
Lawson Health Research Institute	198,758	203,869	402,627
Sheridan College Institute of Technology and Advanced Learning	115,000	275,675	390,675
Mount Sinai Hospital	180,000	176,000	356,000
St. Clair College of Applied Arts and Technology	90,000	233,199	323,199
Confederation College	70,000	245,750	315,750
Durham College	134,750	176,632	311,382
Centre for Addication and Mental Health	75,000	75,000	150,000
Algonquin College of Applied Arts and Technology	139,975	155,383	295,358
Mohawk College of Applied Arts and Technology	70,000	197,575	267,575
Hospital for Sick Children	150,000	75,000	225,000
Trent University	103,357	117,512	220,869
Cambrian College of Applied Arts and Technology	114,030	102,612	216,642







INSTITUTION	COMMITMENT (\$)	ADDITIONAL FUNDS LEVERAGED (\$)	TOTAL PROJECT COMMITMENT (\$)
Wilfrid Laurier University	70,000	146,340	216,340
Centennial College	89,994	123,834	213,828
Sault College of Applied Arts and Technology	89,891	108,761	198,652
La Cité collégial	91,641	99,587	191,228
Fanshawe College of Applied Arts and Technology	117,500	71,356	188,856
Sunnybrook Hospital/Research Institute	119,958	64,000	183,958
Fleming College	70,000	92,730	162,730
Northern College of Applied Arts and Technology	70,000	86,612	156,612
Georgian College of Applied Arts and Technology	85,000	71,045	156,045
Collège Boréal	82,500	71,340	153,840
Loyalist College of Applied Arts and Technology	77,555	73,139	150,693
Lakehead University	45,000	31,203	76,203
Nipissing University	20,000	58,200	78,200
Baycrest	74,800		74,800
Grand Total	19,443,803	42,684,531	62,128,333



TORONTO | MISSISSAUGA | OTTAWA | KITCHENER | WATERLOO | WINDSOR | LONDON | HAMILTON | MARKHAM | OSHAWA | SUDBURY

WWW.OCE-ONTARIO.ORG | INFO@OCE-ONTARIO.ORG | TOLL FREE: 1.866.759.6014

Follow us on:  @OCEInnovation  OCEInnovation  Ontario Centres of Excellence  @OCEInnovation

